New Journal of Physics

The open-access journal for physics

Illustration of quantum complementarity using single photons interfering on a grating

V Jacques¹, N D Lai¹, A Dréau¹, D Zheng¹, D Chauvat¹, F Treussart¹, P Grangier² and J-F Roch^{1,3}

¹ Laboratoire de Photonique Quantique et Moléculaire, Ecole Normale Supérieure de Cachan, UMR CNRS 8537, Cachan, France
² Laboratoire Charles Fabry de l'Institut d'Optique, UMR CNRS 8501, Palaiseau, France
E-mail: roch@physique.ens-cachan.fr

New Journal of Physics **10** (2008) 123009 (10pp) Received 31 July 2008 Published 9 December 2008 Online at http://www.njp.org/ doi:10.1088/1367-2630/10/12/123009

Abstract. A recent experiment performed by Afshar *et al* (2007 *Found. Phys.* **37** 295–305) has been interpreted as a violation of Bohr's complementarity principle between interference visibility and which-path information (WPI) in a two-path interferometer. We have reproduced this experiment, using true single-photon pulses propagating in a two-path wavefront-splitting interferometer realized with a Fresnel's biprism, and followed by a grating with adjustable transmitting slits. The measured values of interference visibility *V* and WPI, characterized by the distinguishability parameter *D*, are found to obey the complementarity relation $V^2 + D^2 \leq 1$. This result demonstrates that the experiment can be perfectly explained by the standard interpretation of quantum mechanics.

Contents

1.	Introduction	2
2.	Afshar's setup with a Fresnel's biprism: a wave-optical analysis	3
3.	Experimental results	6
4.	Conclusion	9
Acknowledgments		9
Re	ferences	9

³ Author to whom any correspondence should be addressed.

1. Introduction

Bohr's principle of complementarity states that every quantum system has mutually incompatible properties which cannot be simultaneously measured [1]. This principle is commonly illustrated by considering single particles in a two-way interferometer where one chooses either to observe interference, associated with a wave-like behaviour, or to know which path of the interferometer has been followed, according to a particle-like behaviour [2]. In such an experiment, any attempt to obtain some which-path information (WPI) unavoidably reduces interference and reciprocally. The incompatibility between these two measurements is then ensured by the complementarity inequality [3, 4]:

$$V^2 + D^2 \leqslant 1,\tag{1}$$

which puts an upper bound to the maximum values of independently determined interference visibility V and path distinguishability D, the parameter that quantifies the available WPI on the quantum system [4].

The two all-or-nothing cases (V = 1, D = 0) and (V = 0, D = 1) have been clearly confirmed by experiments performed with a wide range of quantum objects [5]–[15], as well in the quantum eraser configuration [16]–[18] or in Wheeler's delayed-choice regime [19]. The complementarity inequality (1) has also been successfully verified in intermediate regime, corresponding to partial WPI and reduced visibility, with atoms [18, 20], nuclear spins [21] and single photons in the delayed-choice regime [22]. Although recent discussions focused on the mechanism which enforces complementarity, by discussing its relation with Heisenberg's uncertainty relations [23]–[26], it is well established that Bohr's complementarity principle is a cornerstone of quantum mechanics [27].

Recently, Afshar *et al* have claimed to be able to violate this principle [28, 29]. Their experimental scheme, depicted on figure 1, can be summarized as follows: attenuated laser light illuminates a Young's double-pinhole screen which produces an interference pattern at a distance behind the two pinholes S_1 and S_2 where the two diffracted beams overlap. Using a lens, each pinhole is imaged on an associated detector, i.e. S_1 on P_1 and S_2 on P_2 . Each detector is then univocally associated with a given path of the interferometer, leading to the full knowledge of the WPI and corresponding to D = 1.

In order to simultaneously recover the complementary wave-like information, a grid of thin wires is inserted close to the imaging lens. The wires are exactly superimposed on the dark fringes of the interference pattern (see figure 1). Using a particle-like description, Afshar *et al* claim that no photon is blocked by the grid and the signals associated with the output detectors P_1 and P_2 remain almost unchanged, as experimentally verified. Their conclusion is that the grid of wires perfectly reveals the interference pattern while keeping a perfect WPI, corresponding to combined measurements of V = 1 and D = 1. This result, in clear contradiction with inequality (1), is interpreted as a violation of the complementarity principle.

Different papers have pointed out the flaws in the interpretation of the experiment and explained why there is no contradiction with Bohr's complementarity (see, for example [30]). In this paper, we report an experiment designed to check the complementarity inequality using a setup similar to the one of figure 1, the Young's double-pinhole screen being replaced by a Fresnel's biprism (FB). To be meaningful, the experiment is realized with true single-photon

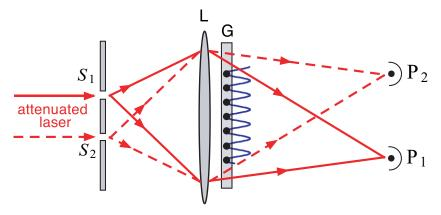


Figure 1. Simplified representation of Afshar's experiment [28, 29]. An attenuated laser illuminates a Young's double-pinhole interferometer. A lens (L) images each pinhole S_1 and S_2 on two detectors P_1 and P_2 . A grid of thin wires (G) with a period matching the interfringe is positioned after the lens so that the wires of the grid are exactly superimposed on the dark fringes of the interference pattern.

pulses for which full and unambiguous WPI can be obtained, complementary to the observation of interference⁴.

The paper is organized as follows: we start with a wave-like analysis of the experiment, allowing us to determine the interference visibility V and the path distinguishability parameter D. We demonstrate that the set of these two parameters obeys inequality (1). This analysis is then compared with the experiment. The results correspond with the almost ideal case, close to the upper bound of inequality (1).

2. Afshar's setup with a Fresnel's biprism: a wave-optical analysis

Figure 2 (a) shows the setup corresponding to two separated incident beams at normal incidence on a FB, with two output detectors P_1 and P_2 positioned far away from the overlapping region of the two deviated beams [15]. Each detector is then unambiguously associated with a given path of the interferometer, i.e. detector P_1 to path 1 and detector P_2 to path 2. The experiment depicted on figure 1 can then be reproduced by introducing a transmission grating inside the interference zone corresponding to the overlap of the two beams refracted by the biprism.

A strong assumption in Afshar's interpretation is that positioning the wires of the grid at the dark-fringe locations is enough to reveal the existence of the interference pattern, without inducing any further perturbation on the transmitted light field. However, the grid has an unavoidable effect due to diffraction, which redirects some light from path 1 to detector P_2 and, reciprocally, from path 2 to detector P_1 . The introduction of the grid has then partially erased the WPI since it becomes impossible to univocally associate each output detector with a given path of the interferometer.

⁴ As explained in [14], experiments performed with attenuated lasers can be fully interpreted in the framework of classical electrodynamics, without any particle-like behaviour.

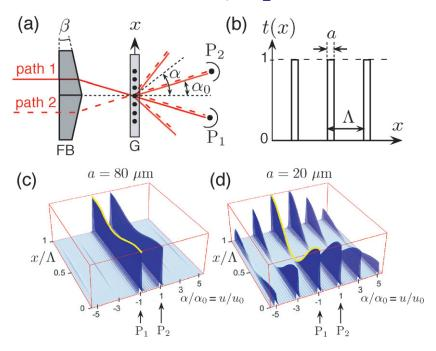


Figure 2. Modified Afshar's experiment with a Fresnel's biprism (FB) of summit angle β and two interfering paths 1 and 2. (a) Two detectors P₁ and P_2 are positioned far away from the interference area and are therefore each univocally associated with a given path of the interferometer. A grating (G) is then introduced in the interference area and can be moved along the x-axis of the interference pattern. (b) G is an amplitude transmission function t(x)with periodicity Λ and transmitting slits of width a. (c) and (d) light intensity distribution after diffraction by the grating G as a function of angle α and grating position x, for transmitting slit width values $a = 80 \,\mu\text{m}$ (c) and 20 μm (d). Light intensities of all diffraction orders undergo maxima and minima when G is translated from a bright interference fringe $(x = p\Lambda, p = 0, 1, 2, ...)$ to a dark interference fringe ($x = p\Lambda + \Lambda/2$, p = 0, 1, 2, ...). The detectors P₁ and P₂ are, respectively, associated with propagation at oblique angle $\alpha = -\alpha_0$ $(u = -u_0)$ and $\alpha = \alpha_0$ $(u = u_0)$ (black arrows). The calculation is done with $\beta = 7.5 \times 10^{-3}$ rad, $\Lambda = 87 \,\mu \text{m}$ and N = 20, corresponding to the values of the experiment described below.

We first need to evaluate the influence of diffraction due to the grating G. As shown in figure 2(b), G corresponds to transmitting slits of width *a* with a periodicity equal to the interfringe Λ of the interference pattern obtained with monochromatic light of wavelength λ . The interfringe depends on the deviation angle $\alpha_0 = (n-1)\beta$ caused by the FB of refraction index *n* and summit angle β :

$$\Lambda = \frac{\lambda}{2\alpha_0} = \frac{1}{2u_0},\tag{2}$$

when expressed as a function of the associated spatial frequency $u_0 = \alpha_0 / \lambda$.

As is well known from quantum optics [31], all optical phenomena like interference, diffraction and propagation, can be calculated using the classical theory of light even in the

New Journal of Physics 10 (2008) 123009 (http://www.njp.org/)

IOP Institute of Physics **D**EUTSCHE PHYSIKALISCHE GESELLSCHAFT

single-photon regime. Then, using classical-wave Fraunhofer diffraction, the diffracted wave amplitudes $S_1(u)$ and $S_2(u)$ associated with path 1 and path 2 of the interferometer are:

$$S_{1}(u) = S_{0} \operatorname{sinc}[\pi(u+u_{0})a] \frac{\sin[N\pi(u+u_{0})\Lambda]}{\sin[\pi(u+u_{0})\Lambda]} \exp\left\{i\pi(N-1)\left[\frac{u-u_{0}}{2u_{0}}\right]\right\} e^{-2i\pi(u-u_{0})x}, \quad (3)$$

$$S_2(u) = S_0 \operatorname{sinc}[\pi(u - u_0)a] \frac{\sin[N\pi(u - u_0)\Lambda]}{\sin[\pi(u - u_0)\Lambda]} \exp\left\{i\pi(N - 1)\left[\frac{u + u_0}{2u_0}\right]\right\} e^{-2i\pi(u + u_0)x}, \quad (4)$$

where $u = \alpha/\lambda$ is the spatial frequency associated with propagation with oblique angle α , x is the position of the grating along the x-axis and N is the number of transmitting apertures illuminated by the incident beams of equal amplitude S_0 .

Consequently, detector P_1 (respectively, P_2) positioned in direction $u = -u_0$ (respectively, at $u = u_0$) is associated with the zero-order diffraction (respectively, first-order) from path 1 and also with the first-order diffraction (respectively, zeroth-order) from path 2. The WPI on the behaviour of a single-photon in the interferometer is then partially erased as each detector cannot be associated to a given path.

To test inequality (1), a value of the distinguishability parameter D is required, to quantify the amount of WPI that can be extracted in the experiment. Following the discussion of Jacques *et al* [22], we introduce the parameters D_1 and D_2 , respectively associated with the WPI on path 1 and on path 2:

$$D_1 = |p(P_1, \text{ path } 1) - p(P_2, \text{ path } 1)|,$$
(5)

$$D_2 = |p(\mathbf{P}_1, \text{ path } 2) - p(\mathbf{P}_2, \text{ path } 2)|, \tag{6}$$

where $p(P_i, \text{path } j)$ is the probability that the particle follows path j and is detected on detector P_i . The distinguishability parameter D is then finally defined as [4]:

$$D = D_1 + D_2. (7)$$

Using true single-photon pulses and photodetectors operating in the photon counting regime, the values of D_1 and D_2 can be estimated by blocking one path of the interferometer and measuring the corresponding number of detections N_1 and N_2 on detectors P_1 and P_2 . These quantities are statistically related to D_1 and D_2 according to [20, 22]:

$$D_{1} = \frac{1}{2} \left| \frac{N_{1} - N_{2}}{N_{1} + N_{2}} \right|_{\text{path 2 blocked}},$$
(8)

$$D_{2} = \frac{1}{2} \left| \frac{N_{1} - N_{2}}{N_{1} + N_{2}} \right|_{\text{path 1 blocked}}.$$
(9)

Using equations (3) and (4), the distinguishability parameter D is then equal to:

$$D = \frac{1 - \operatorname{sinc}^2(2\pi u_0 a)}{1 + \operatorname{sinc}^2(2\pi u_0 a)}.$$
(10)

In the extreme case of a grating consisting of Dirac transmission peaks (equivalent to the limit case a = 0), D is equal to zero and no WPI can be obtained. Conversely, when the grating is absent, equivalent to the case where $a = \Lambda$, we obtain D = 1.

In order to retrieve the complementary wave-like information associated with the singlephoton detections on detectors P_1 and P_2 , a quantitative measurement of the interference

New Journal of Physics 10 (2008) 123009 (http://www.njp.org/)

visibility is required. Note that such measurement cannot be realized by positioning the grating as described in [28, 29]. Indeed, the visibility inferred using such a method is related to photons intercepted by the grid for which no WPI is available. We stress that the complementarity inequality is only meaningful if both complementary measurements are performed for the *same* photons, i.e. either for photons transmitted behind the grating or for photons intercepted by the grating.

Using detectors P₁ and P₂, the wave-like information complementary to the WPI defined by equation (10) can be measured by translating the grating along the *x*-direction (see figure 2(a)). The intensity $\mathcal{I}(u)$ of diffracted light behind the grating is given by

$$\mathcal{I}(u) = |\mathcal{S}_1(u) + \mathcal{S}_2(u)|^2$$

= $|\mathcal{S}_1(u)|^2 + |\mathcal{S}_2(u)|^2 + 2S_1(u)S_2^*(u)\cos(4\pi u_0 x).$ (11)

The counting rates on detectors P_1 and P_2 are then modulated as a function of the grating position x (see figure 2(c)), corresponding to an interference visibility:

$$V = \frac{2\operatorname{sinc}(2\pi u_0 a)}{1 + \operatorname{sinc}^2(2\pi u_0 a)}.$$
(12)

In the limit a = 0, the visibility is equal to unity whereas it becomes null in the absence of grating $(a = \Lambda)$.

Combining equations (10) and (12) leads to $V^2 + D^2 = 1$, in agreement with inequality (1). Opposite to the conclusion that it leads to a violation of Bohr's complementarity, the experimental setup proposed in [28, 29] provides a nice and clever illustration of the balance between WPI and interference visibility in a two-path interferometer. Note that this experiment differs from usually considered which-way schemes consisting of an interferometer where one tries to get (either *a priori* or *a posteriori*) information about the path followed by the particle, leading to a degradation of the interference visibility according to inequality (1). In our experiment, we start from a perfect which-way knowledge of the particle-like behaviour and we try to conversely retrieve the wave-like information. As can be expected, this slight change in perspective does not affect the complementarity argument, and the usual reasoning made above with the quantities V and D therefore remains valid.

3. Experimental results

The above predictions are now compared with the experiment whose setup is shown in figure 3. The experiment starts from a clock-triggered single-photon source based on the photoluminescence of a single nitrogen vacancy (NV) colour centre in a diamond nanocrystal [19, 32]. Since the photoluminescence spectrum of a NV colour centre is very broad (about 100-nm FWHM at room temperature), we use a 10-nm bandwidth bandpass filter centered at $\lambda = 670$ nm, corresponding to the emission peak of the NV centre. This spectral filtering allows us to extend the coherence length of the single-photon pulses. The linearly polarized single-photon pulses are divided into two spatially separated paths of equal amplitudes, using polarization beam displacers (BD) and half-wave plates. The experimental configuration leads to a 5.6-mm beam separation, while keeping zero optical path difference between the two interfering channels. A third half-wave plate is then selectively placed in one beam, in order to obtain two beams with identical polarizations (see figure 3). The optical path difference induced by this half-wave plate is compensated by a piece of glass (GP) introduced on the other beam. After preparation,

IOP Institute of Physics **O**DEUTSCHE PHYSIKALISCHE GESELLSCHAFT

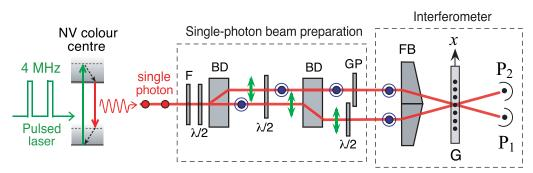


Figure 3. Experimental realization of the modified Afshar's experiment based on a FB and single-photon pulses emitted by an individual NV colour centre in a diamond nanocrystal, excited in the pulsed regime at a 4-MHz repetition rate. $\lambda/2$: half-wave plate. BD: YVO₄ polarized beam displacer. GP: glass plate. F: 10-nm-bandwidth bandpass filter centred at $\lambda = 670$ nm. FB: Fresnel's biprism. G: transmission grating inserted in the interference area and translated along the interference *x*-axis. P₁ and P₂: avalanche photodiodes positioned in the zero-order diffraction direction of each beam and operated in the photoncounting regime (Perkin Elmer, AQR14).

the two single-photon beams have then identical linear polarization state, equal amplitude, no optical path difference between them and a spatial separation big enough to avoid any diffraction effect at the apex of the FB. The prepared single-photon beams are finally sent at normal incidence through the FB followed by the transmission grating. The diameter of each beam is around 2 mm, corresponding to the illumination of approximately 20 slits of the grating.

As meaningful illustration of complementarity requires the use of single particles [14], the quantum behaviour of the light field is first tested using the two output detectors feeding single and coincidence counters without the grating. In this situation, we measure the correlation parameter α [14, 15] which is equivalent to the second-order correlation function at zero delay $g^{(2)}(0)$. For an ideal single-photon source, quantum optics predicts a perfect anticorrelation $\alpha = 0$, in agreement with the particle-like image that the photon cannot be detected simultaneously in the two paths of the interferometer. With our source, we find $\alpha = 0.14 \pm 0.02$. This value, much smaller than unity, shows that we are close to the pure single-photon regime⁵.

With the parameters of the FB ($\beta = 7.5 \times 10^{-3}$ rad and n = 1.51), the interfringe is $\Lambda = 87 \,\mu\text{m}$ at $\lambda = 670 \,\text{nm}$ (see equation (2)). Following the discussion of section 2, we then use a set of gratings with the same period Λ but with different widths *a* of the transmitting slits. The experiment then consists of measuring *D* and *V* for each value of the parameter *a*.

Each grating is introduced into the interference area and translated along the *x*-axis of the interference pattern, using a computer-driven translation stage with sub-micrometre accuracy positioning. As shown in figure 4, a modulation of the counting rates is observed for detectors P_1 and P_2 , allowing us to estimate the wave-like information by measuring the visibility of the modulation for each grating. As expected, the visibility *V* decreases when the width *a* of the

⁵ The non-ideal value of the α parameter is due to residual background photoluminescence of the diamond sample and to its two-phonon Raman scattering line, which both produce uncorrelated photons associated with Poissonian statistics.

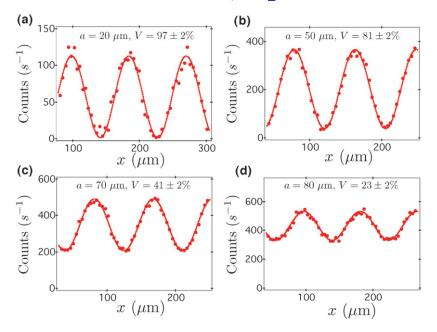


Figure 4. Photocounts recorded on detector P_1 while translating the grating G along the *x*-axis, for different widths *a* of the transmitting slits: (a) $a = 20 \,\mu$ m, (b) 50 μ m, (c) 70 μ m and (d) 80 μ m. Identical results are recorded on detector P_2 . The grating is translated by 4- μ m steps and each point is recorded with 3-s acquisition time. A constant averaged background due to detector dark count rate (about 180 counts s⁻¹) has been subtracted from the data. The visibility is evaluated using a fit by a cosine function shown as a solid line.

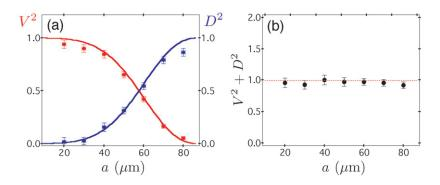


Figure 5. (a) Wave-like information V^2 and particle-like information D^2 as a function of the width *a* of the transmitting slits. The solid lines are the theoretical expectations given by equations (10) and (12) without any fitting parameters. (b) $V^2 + D^2$ as a function of *a*.

transmitting slits increases, the dependence being in good agreement with equation (10) (see figure 5(a)).

For each grating, we independently measure the distinguishability parameter D to quantify the available WPI. This is experimentally realized by consecutively blocking one arm of the interferometer and then the other, and by measuring the quantity D_1 and D_2 defined by

New Journal of Physics 10 (2008) 123009 (http://www.njp.org/)

equations (8) and (9). The final results, shown on figure 5(a), lead to $V^2 + D^2 = 0.96 \pm 0.03$ (see figure 5(b)), close to the maximal value permitted by inequality (1) even though each quantity varies from zero to unity.

Note that when the width *a* of the transmitting slits is wide ($a = 80 \ \mu$ m), which corresponds to the setup of Afshar [28] and Afshar *et al* [29] with very thin wires, the wave-like information associated with single-photon detection on detectors P₁ and P₂ is equal to $V^2 = 0.05 \pm 0.01$, very far from unity. This result illustrates that a quantitative measurement of the visibility of the transmitted light is necessary to qualify the wave-like information in a two-path interference experiment, which the simple positioning of the grid of wires at the dark fringes of the interference pattern does not realize.

4. Conclusion

We have reported two complementary measurements of 'interference versus WPI' using singlephoton pulses and a setup close to the proposal by Afshar *et al* [28, 29]. By investigating intermediate situations corresponding to partial path distinguishability and reduced interference visibility, we have shown that the results are in perfect agreement with the complementarity inequality. While the results may not appear as a big surprise, we hope that our experiment can contribute to clarifying recent debates around the dual behaviour of the lightfield, which in Feynman's words contains '*the only mystery of quantum mechanics*' [2]. So far, Bohr's complementarity principle has thus never been violated.

Acknowledgments

We are grateful to A Aspect and F Grosshans for many fruitful discussions and to S Régnié and F Record for their contributions to early stages of the experiment. We thank G Colas and R Mercier (Institut d'Optique Graduate School) for the realization of the Fresnel's biprism, and J-P Madrange (ENS Cachan) for all mechanical realizations. This work is supported by Institut Universitaire de France and European projects EQUIND (FP6 project number IST-034368) and NEDQIT (ERANET Nano-Sci).

References

- Bohr N 1928 The quantum postulate and the recent developments of atomic theory *Naturwissenschaften* 16 245–7
- [2] Feynman R P, Leighton R B and Sands M L 1963 Lectures on Physics (Reading, MA: Addison Wesley)
- [3] Jaeger G, Shimony A and Vaidman L 1995 Two interferometric complementarities Phys. Rev. A 51 54-67
- [4] Englert B G 1996 Fringe visibility and which-way information: an inequality Phys. Rev. Lett. 77 2154-7
- [5] Tonomura A, Endo J, Matsuda T, Kawasaki T and Ezawa H 1989 Demonstration of single-electron buildup of an interference pattern *Am. J. Phys.* **57** 117–20
- [6] Summhammer J, Badurek G, Rauch H, Kischko U and Zeilinger A 1983 Direct observation of fermion spin superposition by neutron interferometry *Phys. Rev.* A 27 2523–32
- [7] Carnal O and Mlynek J 1991 Young's double-slit experiment with atoms: a simple atom interferometer *Phys. Rev. Lett.* 66 2689–92
- [8] Keith D W, Ekstrom C R, Turchette Q A and Pritchard D E 1991 An interferometer for atoms *Phys. Rev. Lett.* 66 2693–6

- [9] Arndt M, Nairz O, Vos-Andreae J, Keller C, van der Zouw G and Zeilinger A 1999 Wave-particle duality of C₆₀ molecules *Nature* 401 680–2
- [10] Pfau T, Spälter S, Kurtsiefer C, Ekstrom C R and Mlynek J 1994 Loss of spatial coherence by a single spontaneous emission *Phys. Rev. Lett.* 73 1223–6
- [11] Chapman M S, Hammond T D, Lenef A, Schmiedmayer J, Rubenstein R A, Smith E and Pritchard D E 1995 Photon scattering from atoms in an atom interferometer: coherence lost and regained *Phys. Rev. Lett.* 75 3783–7
- [12] Durr S, Nonn T and Rempe G 1998 Origin of quantum-mechanical complementarity probed by a which-way experiment in an atom interferometer *Nature* 395 33–7
- [13] Buks E, Schuster R, Heiblum M, Mahalu D and Umansky V 1998 Dephasing in electron interference by a which-path detector *Nature* 391 871–4
- [14] Grangier P, Roger G and Aspect A 1986 Experimental evidence for a photon anticorrelation effect on a beam splitter: a new light on single-photon interferences *Europhys. Lett.* 1 173–9
- [15] Jacques V, Wu E, Toury T, Treussart F, Aspect A, Grangier P and Roch J-F 2005 Single-photon wavefontsplitting interference: an illustration of the light quantum in action *Eur. Phys. J.* D 35 561–5
- [16] Hagley E, Maître X, Nogues G, Wunderlich C, Brune M, Raimond J-M and Haroche S 1997 Generation of Einstein–Podolsky–Rosen pairs of atoms *Phys. Rev. Lett.* 79 1–4
- [17] Kim Y-H, Yu R, Kulik S P, Shih Y and Scully M O 2000 Delayed-choice quantum eraser *Phys. Rev. Lett.* 84 1–5
- [18] Bertet P, Osnaghl S, Rauschenbeutel A, Nogues G, Auffeve A, Brune M, Raimond J-M and Haroche S 2001 A complementarity experiment with an interferometer at the quantum classical boundary *Nature* 411 166–70
- [19] Jacques V, Wu E, Grosshans F, Treussart F, Grangier P, Aspect A and Roch J-F 2007 Experimental realization of Wheeler's delayed-choice gedanken experiment *Science* 315 966–8
- [20] Durr S, Nonn T and Rempe G 1998 Fringe visibility and which-way information in an atom interferometer Phys. Rev. Lett. 81 5705–9
- [21] Peng X, Zhu X, Fang X, Feng M, Liu M and Gao K 2003 An interferometric complementarity experiment in a bulk nuclear magnetic resonance ensemble J. Phys. A: Math. Gen. 36 2555–63
- [22] Jacques V, Wu E, Grosshans F, Treussart F, Grangier P, Aspect A and Roch J-F 2008 Delayed-choice test of quantum complementarity with interfering single photons *Phys. Rev. Lett.* 100 220402
- [23] Scully M O, Englert B G and Walther H 1991 Quantum optical tests of complementarity Nature 351 111-6
- [24] Englert B G, Scully M O and Walther H 1995 Complementarity and uncertainty Nature 375 367
- [25] Wiseman H M and Harrison F E 1995 Uncertainty over complementarity? Nature 377 584
- [26] Mir R, Lundeen J S, Mitchell M W, Steinberg A M, Garretson J L and Wisemann H M 2007 A double-slit which-way experiment on the complementarity–uncertainty debate New J. Phys. 9 287
- [27] Wheeler J A and Zurek W H 1984 Quantum Theory and Measurement (Princeton, NJ: Princeton University Press)
- [28] Afshar S S 2005 Sharp complementary wave and particle behaviours in the same welcher weg experiment Proc. SPIE 5866 229–44
- [29] Afshar S S, Flores E, McDonald K F and Knoesel E 2007 Paradox in wave-particle duality Found. Phys. 37 295–305
- [30] Steuernagel O 2007 Afshar's experiment does not show a violation of complementarity *Found. Phys.* 37 1370 Georgiev D D 2007 Single photon experiments and quantum complementarity *Prog. Phys.* 2 97–103
- [31] Gerry C and Knight P 2004 Introductory Quantum Optics (Cambridge: Cambridge University Press)
- [32] Beveratos A, Kühn S, Brouri R, Gacoin T, Poizat J-P and Grangier P 2002 Room temperature stable singlephoton source *Eur. Phys. J.* D 18 191–6